WEBFIN CHANGELOGVERSION 3.1.0Release Date: 09/05/2022DELTER

A DIVISION OF ALTRON



CHANGES FROM VERSION 3.0

Updates:

- » Removed the *Declined* loans from the *VAT* report located at Reports > Management.
- » Fixed an issue where non-integrated loans were treated as integrated payment system loans.
- » Fixed an issue where the loan menu items did not load correctly if the client did not have active loans in the grid.
- » Fixed a loan statuses filter issue on the Standalone Granted report located at Reports > Management.
- » Fixed an issue on the No Balance But Paid report not executing correctly.

Enhancements and New Features in V3.1.0:

%	Expanded File Type Upload List	2
9 2	TransUnion Credit Check Layout Changes	3
%	Added User Type to the User's Grid	3
Ş	NuPay DebiCheck Receipting Update	4
Ş	Block of Duplicate Bank Account Numbers	4
Ş	Blocked the removal of Pending and Active Client Statuses	7
Ş	Contract End Date Block	7
%	Instalment Colours to the Instalment Grid	8
%	Excel Import for Clients & Loan Transactions	9
%	Payroll Export Reports	9
%	User Loan Summary Report 1	1

DELTER

A DIVISION OF ALTRON



Enhancements

So Expanded File Type Upload List

Added the following file types to the Client's Document Upload list as allowed items:

- TIFF
- PJP
- JFIF
- BMP
- GIF
- SVG
- PNG
- XBM
- DIB
- JXL
- JPEG
- SVGZ
- JPG
- WEBP
- ICO
- TIF
- PJPEG
- AVIF
- MSG

Solution Count and Grid Load Optimization

Implemented changes to the way the Notification count and grid is loaded.



Load testing on the initiation of the Grid was done by the development team. A count of 475 notifications took 12.7 seconds prior to the optimization updates. After the optimization, the same count took less than 1 second - 210 milliseconds! The below is an example of the notification grid in question and not the count that was done:

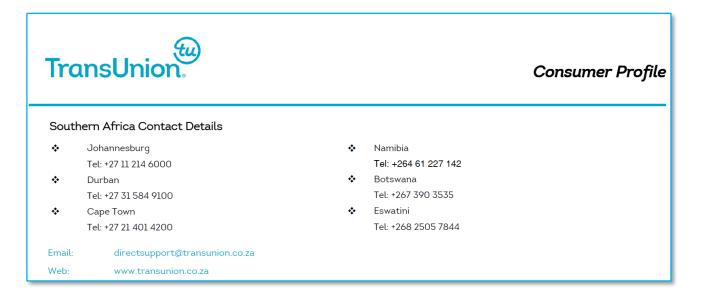
Notifications	
Messages: 0 new	*
Loans awaiting approval: 29	*
Loans awaiting pay-out: Other:40 - Own: 0	Ψ.
Loans declined: 3	.
Debicheck approved loans: 5	~





Some TransUnion Credit Check Layout Changes

Implemented the latest TransUnion Credit Check/ Consumer Profile results in PDF format for all new credit checks.



Solution Added User Type to the User's Grid

Added the User Type role linked to the user, to the main User Setup (grid) page in the global setup:


Branch		4	dd	Edit	Assign	Witness	Sign	ature	Fingerprints	User Setup			
Branch setup		ID	Name			ID Numbe	er.	Usernam	, ,	Default Branch	Witness 1	Witness 2	Usertype
General	*		- Turne					obernam	·		The cost	111110001	costroppe
Client	Ŧ												
Integration	~	2	Admin					ADMIN		Eskom H/O			SUPERVISOR
Loan	~	3											OWNER
User		4											SUPERVISOR
Users		5											OWNER
User types		6	1										OWNER
		7											OWNER
		8											OWNER
		9											OWNER
		10											OWNER
		11											OWNER
		12											SUPERVISOR
		13											OWNER
		14											OWNER
		15											OWNER





So NuPay DebiCheck Receipting Update

Changed all future receipts collected via the NuPay DebiCheck integration to be recorded on the **Date Created** (the date the funds were successfully debited from the consumer's account) and not the **Action Date** (the 1st tracking date the funds should've been debited from the consumer's account).



Solution Block of Duplicate Bank Account Numbers

Added a validation check for duplicate bank account numbers.

Setup: The validation can be activated in the Branch Setup > Control > Validation > Check for duplicate bank account number:

WEBFIN						
General	Cashbox					
Control	General					
Defaults Setup	Loan General					
Integration	▲ Late Interest					
Fingerprints	Late Service Fee	Late Service Fee				
Signature	Penalty Interest					
Insurance	Section 129	Section 129				
SOS	Transactions	Transactions				
DCS (Debt Collecting)	Validation					
Payment Systems	Validate name	OFF				
Payout Systems	Validate surname	OFF				
CPRAS	Validate physical address	OFF				
PAS	Validate physical address code	OFF				
SMS	Validate postal address	OFF				
POS Setup	Validate postal address code	OFF				
	Validate bank account	OFF				
I	Check for duplicate bank account number	OFF				
	Strip invalid characters	OFF				
	Loan Installments					
	SMTP Setup					





When switched:

OFF (*default*) – Will ignore validation check on duplicate bank account numbers.

ON – Will perform a validation check on:

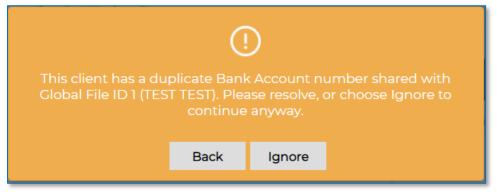
- While entering bank account of New or Edit Client:
 Duplicate Acc on Global File ID1
- Saving of New Client.
- Saving of Edit Client.
- New Loan.

The following message box will display on Saving of a New or Existing Client:

The bank account nu client, file no 1 (TEST T			
	Fix	Ignore	

- **Fix** Will load the Bank Details tab and the user can amend the account number.
- Ignore Will continue to save the changes made to the client.

The following message box will display on the initiation of a New Loan:



- Back Will cancel the new loan creation process.
- **Ignore** Will continue with the new loan creation process.

The Ignore option can only be executed if the User Permission is set for the user.





User Permission:

A user can only **ignore** and continue processing the validation block of duplicate bank account numbers if the **Can add duplicate bank accounts** permission is set on the User Type linked to the user. The permission was added to the **Client** user permission set:

Back	Save	Edit user type				
Type Descrip	tion: OV	WNER				
👻 🗸 Clien	it	^				
🖌 Ado	d client					
🖌 Edi	t client					
✓ Vie	w client of a	nother branch				
✓ Vie	w client doc	cuments				
🖌 Add	d client docu	uments				
🗸 Del	Delete client documents					
✓ Change Client Status						
Car	n add duplic	ate bank accounts				

The Can Add duplicate bank accounts permission will not be ticked on default/ update.

Report:

A report has been added that will list all the duplicate bank account numbers recorded across all your branches. The report can be executed at Reports > Management > Duplicate Bank Accounts:

BFIN 🧐						
yer 🗸	Export to Excel	Print				
box 👻	Account no ×					
gement ^	File no	Name	Surname	ID no	Bank name	Account no
alysis	File no	Name	Sumame	ID no	Bank name	Account no
alysis Summary Grid			JĮL			
lge Analysis	Account no: (1) Account no: (1)					
ge Analysis Detail	 Account no: 12312312 	3123 (2)				
ge Analysis Summary	Account no: 1234234					
ent Age Analysis	▶ Account no: 1234567	89 (5)				
ummary Management	Account no: 1234657	89 (2)				
an Summary Report	Account no: 1321384					
insaction Date	Account no: 2134234					
ed Income	 Account no: 2342342 Account no: 2342342 					
	 Account no: 2342344 Account no: 2342344 					
rm 39	 Account no: 9196274 					
129	400000	SUPER	MARIO	8905165800089	ABSA	9196274213
Export	500021	MOLA	PETROS	9309195800087	ABSA	9196274213
e	Account no: 9196323	320 (3)				
e Signature						
reakdown						
Consent						
s Summary one Granted						
one Granted						
yday Export						
ite Bank Accounts						
g Log						
C (Zambia)						

The validation check does not have to be activated for the report to work.





Solution Blocked the removal of Pending and Active Client Statuses

No user will be able to remove the default **Active** and **Pending** client statuses in the setup. These statuses are being used for core client functions and removal thereof may cause system issues.

WEBFIN 🥸				
Branch	Add Edit Remove Client statuses setup			
Branch setup	Description	Color	Can modify client	Can add Ioan
General	*	Color	Can modily client	Carriadu Ioarr
lient	*			
One month budget items	Abscond	#FF0000		
Three month budget items	Active	#6AFB92		
Three month budget	Debt collection	#FF0000		
exceptions	Deceased	#000000		
Check list	Declined	#368BC1		
Client statuses	Garnished	#FF0000	\checkmark	
Client categories	Handed over	#FF0000		
Employer categories	Inactive	#FFFF00		
ntegration	On hold	#FF0000	Image: A start of the start	
.oan	Overdue	#FF0000		
Jser	Pending	#FFF5EE		
Users	Under administration	#FF0000		
User types				

Source Contract End Date Block

Implemented a block if the client's contract end date occurs before an instalment date on new loan creations. If the client is employed on a contract basis, the end date can be entered on the client's **Employment** section:

Cancel Save	Edit Client				
Personal Details	Banking Details	Employer (Details Insurance [Details NCR stats	
Employer Cont	acts				
–Employer details—					
Employer Name:	Altron delter	T	Add Department:		
Placement:			Occupation:		
Туре:	Contract	•	Contract end:	25/05/2022	
Employee nr:			Paypoint:		
Appointed on:	12/05/2021		Service:		



On the new loan creation process, if any of the loan's instalment/ pay dates occur after the contract's end date, then the system will block the creation of the loan with the following message box:

(!)			
This client's contract expires on 25/05/2022. The loan's first date is 01/06/2022. Client cannot repay the full loan			
OK			

There is no user permission to override the contract end date block

9 Instalment Colours to the Instalment Grid

Added the following colours to the loan's Instalment grid on the client profile page:

- Paid Green
- Overdue Red
- Not due Clear.

Instalment Date	Instalment	Paid	Balance
30/04/2021	66.12	-66.12	0.00
30/04/2021	71.12	0.00	71.12
25/05/2022	66.12	0.00	66.12



New Features in V3.1.0

See Excel Import for Clients & Loan Transactions

Implemented an import function that will allow the import of clients and loan transactions via an Excel format sheet. A Delter specific template must be used for the import. The import function was added to the More > Webfin Data Import section:

Back Webfi	n Data Import	
Start Import		Importer Status
Conversion Type	Client × •	Idle
Default Branch	Think Ahead 👻	0%
File to Import	Choose File	Stop
	No file selected	Waiting to start
Start Import		

Please contact the Delter Support department to assist with the Data Import function

Payroll Export Reports

Added the VIP and Payday payroll export report to Reports > Management > VIP/ Payday Export:







The report includes a **Branch**, **Employer** and **Date** filter. After the filters have been applied, the results will be displayed in a grid with additional functions:

Export to	Excel	Print	Send Bulk	SMS Export to Pay	roll							
Drag a co	olumn and dr	op it here to g	roup by that o	column								
File no	Loan no	Name		Surname	Employee no	Loan type	Loan balance	Overdue	Balance	Amount	Loan period	Pay interval
1	63	JANE		HURST	1234ASDF	7	1.34	1.34	9,151.34	1.34	1	MONTHLY
1	7072	TEST		TEST	1	8	30,826.95	30,826.95	85,067.57	30,826.95	1	MONTHLY
1	7073	TEST		TEST	1	8	101.42	101.42	85,067.57	101.42	1	MONTHLY
1	7077	TEST		TEST	1	8	640.57	640.57	85,067.57	640.57	1	MONTHLY
1	7547	TEST		TEST	1	8	616.63	616.63	85,067.57	616.63	1	MONTHLY

The results in the grid can then be exported to a VIP or Payday file format, using the Export to Payroll button:

Export to E	Excel	Print	Send Bulk	SMS	Export to Payroll	Ñ	
Drag a colu	umn and dro	p it here to gi	roup by that o	columr	١		
File no	Loan no	Name		Surna	me	Employee no	

This will initiate the Payroll Data File Export window, where you can select the **Export format** and input the **Company** and **Deduction code**:

Cancel	Download	Payroll Data File Export
Expor	t Format	VIP
	any Code ction Code	

The **Download** button will export and download the data in a **.pef** file format from your browser to your local machine.



Solution Summary Report

Added the User Loan Summary Report to Reports > Management > User Loan Summary Report:

WEBFIN 🥸		
Loan	~	•
Loan Transactions	~	
Instalments	~	
Clients	~	
Employer	~	
Cashbox	~	
Management	^	
Age Analysis		
Age Analysis Summary Grid		
Client Age Analysis		
Loan Age Analysis Detail		
Loan Age Analysis Summary		
Instalment Age Analysis		
Loan Summary Management		
User Loan Summary Report		
Last Transaction Date	_	

The report includes a Branch, Date and User filter. The data output is based on the Loan Summary Management report and instead of grouping the transaction counts and totals per branch it will be grouped per user:

	Description	Count	Avg Capital	Total	Capital	Interest	Cost	Repay C.	Insurance	Late Int	Ini. Fee	Srv. Fee	VAT	Overpa
Tran Typ New Loans														
User SUPERUSER														
	6 Month 20% Residual	1	1,00	1,28	1,00	0,28	0,00	0,00	0,00	0,00	0,00	0,00	0,00	0,0
	HOME LOAN	5	2000,80	11613,70	10004,00	375,34	0,00	0,00	0,01	0,00	1050,00	23,35	161,00	0,00
	Short Term	7	643,14	5782,11	4502,00	63,36	0,00	0,00	0,00	0,00	671,12	386,94	158,69	0,00
	Short Test	9	247,66	4549,96	2229,00	87,44	0,00	0,00	1,57	0,00	330,45	1623,55	277,95	0,00
	Test	3	700,00	3079,90	2100,00	39,50	0,00	0,00	36,09	0,00	315,00	478,00	111,31	0,00
		Total: 25	753,44	25026,95	18836,00	565,92	0,00	0,00	37,67	0,00	2366,57	2511,84	708,95	0,00
	Description	Count	Avg Capital	Total	Capital	Interest	Cost	Repay C.	Insurance	Late Int	Ini. Fee	Srv. Fee	VAT	Overpay
Tran Typ Cancelled Loans														
User SUPERUSER														
	Short Test	1	50.00	108.36	50,00	1.45	0.00	0.00	1.08	0.00	0.00	48.55	7.28	0.00

End of Webfin V3.1.0 Changelog



DELTER

1244

WORLD

EDIM

A DIVISION OF ALTRON

Contact Details Tel: +27 12 060 0370 Email: info@delter.co.za

Physical Address:

Glenfield Office Park, 375 Oberon Ave, Block F, Faerie Glen, Pretoria, 0081

Postal Address: P.O. Box 70361, Die Wilgers, 0042 www.delter.co.za